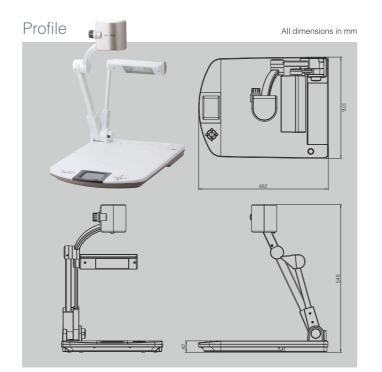
P30HD Specifications

| Model | | P30HD | | |
|----------------------|----------------------------------|---|--|--|
| Camera Image pick-up | | 1/2.8" CMOS | | |
| | Total pixels | 2144(H) x 1588(V) | | |
| | Effective pixels | 1920(H) x 1536(V) | | |
| | Frame rate | 30fps | | |
| | Resolution | Analog RGB :800(H) x 800(V)TV lines or more | | |
| Optics | Zoom | Powered, 16x Optical | | |
| | Lens | f=4.9mm-78.4mm(16x zoom) F2.7 | | |
| | Shooting area | 1080p : Max.400×223mm Min.27×15mm | | |
| | | 720p : Max 400×223mm Min 27×15mm | | |
| | | SXGA: Max.400×320mm Min.27×22mm | | |
| | | WXGA: Max 400×248mm Min 27×17mm | | |
| | | XGA : Max.400×299mm Min.27×20mm | | |
| | Focus | Auto/Manual/Zoom Sync | | |
| Function | White balance | Auto/One-Push/Manual | | |
| | Image mode | Text1/Text2/Text3/Graphics1/Graphics2 | | |
| | Edge Effect | Provided (only for Graphics1 mode) | | |
| | Still Image storage | Provided | | |
| | Movie storage | Provided | | |
| | Digital zoom | 8× | | |
| | Gamma setting | Provided (only for Graphics1 mode) | | |
| | Graphical OSD(On Screen Display) | Provided | | |
| | Image save | SD memory card/SDHC memory card/USB memory | | |
| | State presetting | Up to 3 user settings | | |
| | Brightness control | Auto/Manual | | |
| | Support Function - | "Highlight, Mask, Scroll(in digital zoom), Mosaic | | |
| | | Split screen,PinP(Picture-in-Pcture) | | |
| | | Colour filter, Pause, Image rotation(0°/180°) | | |
| Interface | land a selection | Positive/negative conversion, Color/B&W selection" | | |
| nterrace | Input selection | Main/External RGB output mini D-sub 15P connector, femalex1 | | |
| | Output terminal | HDMI output terminal x1 | | |
| | | Line Out terminal φ3.5mm stereo minijack | | |
| | Input terminal | RGB input mini D-sub 15P connector, female x1 | | |
| | Input terminal | Mic In/Line Out terminal (shared), 3.5mm-diameter stereo mini jack x1 | | |
| | Ext. control terminal | USB device (2.0 compliant) Mini-B receptacle x1 | | |
| | LXL CONTROL TERMINAL | RS-232C D-sub 9P connector male ×1 | | |
| | Analog RGB output | 1080p : 1920x1080@60Hz, | | |
| | Analog Nob output | 720p : 1280x720@60Hz | | |
| | | SXGA:1280x1024@60Hz, | | |
| | | WXGA:1280x800@60Hz | | |
| | | XGA:1024x768@60Hz | | |
| | HDMI output | Image output: 1080p/720p | | |
| | Tibili oalpat | Audio output : PCM44.1kHz sampling frequency | | |
| | Memory Interface | SD memory card slot x1, USB host(2.0 compliant) Type A receptac | | |
| Lighting | Illumination light | White LED | | |
| Others | Accessories | AC adapter, AC cord, RGB cable, USB cable(for connecting to PC | | |
| | | Remote control, Strap(for remote control) | | |
| | | AAA batteries(for remote control), Slide shooting adapter, | | |
| | | Image Mate CD-ROM, Image Mate installation manual | | |
| | | Instruction manual(CD-ROM), Warranty,Important safe guards | | |
| | Power source | 12V DC(AC adapter AC100-240V) | | |
| | Power consumption | 23.5W | | |
| | Dimensions (W×D×H) | 376x482x549mm setup | | |
| | | 376x482x181mm folded | | |
| | | | | |

es and product names may be trademarks or registered trademarks of their respective owners.

ELMO's Helping to Provide a Greener Future for Our Children

This ELMO product complies with RoHS Directive 2002/95/EC (Restriction Of the use of certain Hazardous Substances in electronic equipment). This compliance helps to ensure a healthier and greener environment for all our children.



Rear Panel



Supplied accessory



Slide Shooting Adapter



Visit the ELMO global website to understand what a document camera is in 13 different languages. The ELMO global website introduces you to the useful and effective ways of using the document camera and how the ELMO document camera is used and supported by teachers worldwide. http://www.elmoglobal.com



Children (JCV).

ISO 9001 ISO 14001

ELMO CO., LTD.

6-14, Meizen-cho, Mizuho-ku Nagoya, 467-8567, Japan E-mail: overseassales@elmo.co.ip

ELMO Europe SAS Headquarters

Immeuble Elysées La Défense 92056 Paris La Défense France

Tel. 33 (0)1 73 02 67 06 Fax. 33 (0)1 73 02 67 10

Tel. 49 (0)211 5447 5640 Fax. 49 (0)211 5447 5660

German Branch

Hansaallee 201, Haus 1

ELMO USA Corp. Headquarters

1478 Old Country Road Plainview, NY 11803, U.S.A. Tel (516) 501-1400 Fax. (516) 501-0429 E-mail: elmo@elmousa.com

Web : http://www.elmousa.com

West Coast Branch

5676 Corporate Avenue

Tel. (714) 828-8457

Fax. (714) 828-8429

Cypress, CA 90630, U.S.A.


Room1002, 10F, Build 5, Wanda Plaza, No.93, Jianguo Road, Chaoyang District, Beijing 100022 ,P.R.CHINA

ELMO (Beijing) Co., Ltd.

Tel: 86 10 5960 3890 Fax: 86 10 5960 3424







Anytime You Need

University


Project references in a lecture or a seminar

Make productive and effective lectures by projecting and vividly displaying teaching materials, such as documents, valued art objects, or archaeological information.



Inspection

Conduct testing and quality control for manufacturing lines



Display and enlarge small parts or detailed wiring to a much more magnified view allowing testing and quality control to be conducted accurately.

Court

Display sketches or articles of evidence



Detailed sketches and even the smallest articles of evidence can be projected through the P30HD, making easy-to -understand trials achievable.



Powerful Presentation

Teleconference

Display documents in TV conferences between different networked locations



Both a view of the other conference party and the document being displayed can be seen at the same time. Quick and effective decisions can be made through such easy-to-understand TV conferences.

Promotion

Use for promotional presenations or operating explanations of a new product

Complex explanations, such as product operating instructions, can be demonstrated live, using the actual object, making presentations more effective and persuasive.



Meeting

Convenient for various meeting purposes



Easily conduct presentations by projecting documents, product samples, or any object at all. And with the Elmo wireless tablet (CRA-1, sold separately), annotating important points on live images becomes possible, allowing the presenter to share information quickly and efficiently.



P30ELD Function

Clear Vision

Projecting to a large high-quality digital TV or a plasma display over 100" can demonstrate the true value of the P30HD. You will instantly recognize the P30HD's unprecedented clarity





3.4-Megapixel CMOS Image Sensor

The P30HD's megapixel image sensor captures everything from fine text to three-dimensional objects in 1080p full HD.

Powerful 128×Zoom

When the P30HD's high-magnification 16X optical zoom is combined with its 8X digital zoom, images can be enlarged up to 128 times for the clear, distortion-free display of even the tiniest details. This feature helps the audience improve their understanding of the points made in a lecture or a presentation.



3D Noise Reduction

New developed 3D noise reduction helps to remove picture distortion completely.

Crystal clear images can now be shown on a big screen without any flickering in the image.

Full-HD & HDMI Output

The P30HD's versatile output connections bring greater freedom and flexibility to presentations. With its full-HD output and HDMI port, for example, the P30HD can be connected to a digital TV via a single cable for the ultra-easy display of full-HD images.

Smooth Moving Images at 30 fps

The P30HD captures and reproduces moving images at 30 fps (frames per second) for the display of truly smooth, natural-looking motion.





Quick Operations

Zoom Dial & AF Button

With zoom and auto focus conveniently concentrated on the camera head, you can zoom in, zoom out, and adjust the focus as needed without disrupting the flow of your presentation.



Adjustable Free-Angle Camera Arm

Broaden the view and heighten your impact. The flexible camera arm lets you capture your subjects from any angle and focus attention precisely where you want it. Simply lower the arm and rotate the camera head to project an intriguing bottom-to-top look at a three-dimensional object.



Built-in 3.5-inch LCD monitor

Thanks to the built-in 3.5-inch LCD monitor, you see before you on the control panel exactly what viewers see behind you on the screen. This way, you can adjust your materials as needed and

continue your presentation without ever turning around or missing a beat.

De THE JAH JOHN



Wireless remote control

The uniquely designed infra-red receiver can pick up a signal from up to a distance of 7m, enabling you to control the P30HD from almost anywhere.





RS-232C

By connecting the RS-232C to a computer, you are able to use the computer to control power (on/off) and other functions.

Supportive Features

Presentation Support Tools


The P30HD has various presentation support features, such as Picture in Picture, Split screen, Masking, Highlighting, Color filtering, and Mosaic, which help presentations and lectures to be more effective and interactive.

Also, video can be recorded with audio via the built-in microphone.



Split Screen

Show a still image and a live image simultaneously.



Highlight

Draw attention to a particular section of an image.



Mask

Hide a selected part of an image from view

| | Movie storage | | Provided | |
|--|---------------|------|------------------------------|-------------|
| | Digital zoom | | 8× | |
| | Gamma setting | | Provided (d | |
| | | | | |
| | | | | |
| | | | | |
| | | Mov | rie storage | Provided |
| | | Digi | tal zoom | 8× |
| | | Gar | nma setting | Provided (c |
| | | Grap | hical OSD(On Screen Display@ | Provided |
| | | | | |
| | | | | |
| | | | | |
| | | | | |

Mosaic

Give images a mosaic-like effect.

Picture-in-Picture

Display a quarter-size still image along with a live image.

Color Filter

Blacken specific colored parts of an image.

Recording

Save Presentation on External Memory

Both still images(jpg) and audio video files(mp4) can be saved on a USB flash drive or SD Memory Card for future use. Files may also be saved to a PC or Mac using Image Mate Software(included).

Audio Input & Output

With the P30HD, audio enhancement can be added to presentations or lectures via the built-in microphone or an external microphone input (Mic In/Line In). Audio output can be routed to the external HDMI or Audio Line Out port.





USB Flash Drive SD Memory Card

ELMO Tablet (sold separately)

Annotate on Live Images

The images captured from the P30HD can be annotated in real time, creating a solution for conveying complicated concepts and important points.




Annotate Live Images without a Computer



The CRA-1's wireless adapter can be plugged into the P30HD directly, allowing direct annotation on live images from anywhere in the room without using a computer.

Obtain added features with a Computer



With the CRA-1's supplied software - Image Mate Accent, there are more features that can be used in presentations, including various recording features, time lapse photography, interactive whiteboard features, and more.